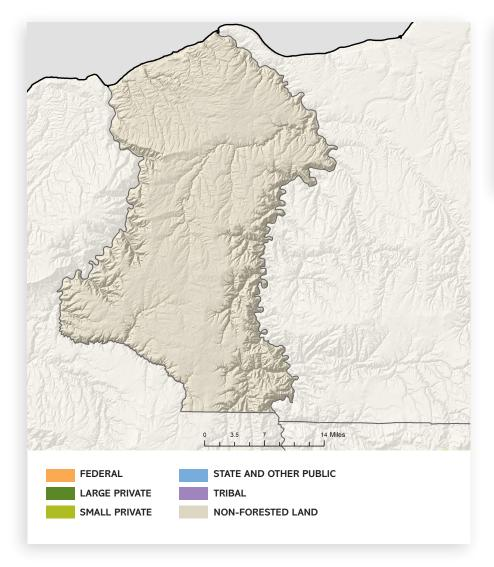
SHERMAN COUNTY







LAND AREA (thousands of acres)	
Total land	527
Total forestland (0%)	0
FORESTLAND OWNERSHIP (thousands of acres)	
Federal	0
Large private	0
Small private	0
State and other public	0
Tribal	0
TOTAL	0
(thousands of board feet) Federal Large private Small private State and other public Tribal TOTAL	0 0 0 0 0 0 0 0 0 0 0 0
FOREST SECTOR JOBS Forest sector jobs % of county employment	0
PRIMARY WOOD PROCESSIN	IG o

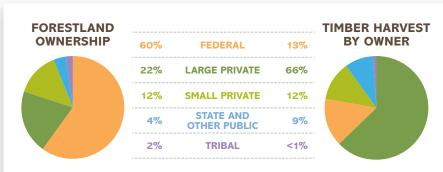
OregonForestFacts.org © 2017, Oregon Forest Resources Institute.

Timber harvest and forest sector jobs data is from 2015. Wood processing data is from 2016. Jobs data is from the Oregon Employment Department. Ownership, harvest data and map provided by the Oregon Department of Forestry.

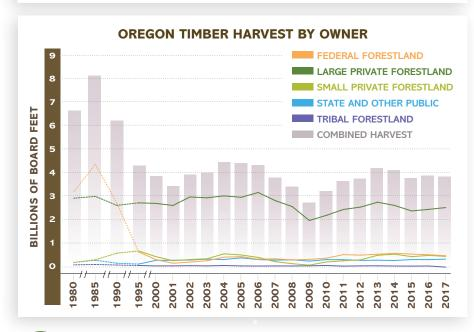
FORESTRY & WOOD PRODUCTS IN OREGON

Oregon's wood products industry is a traded sector, with close to 75 percent of all products made here sold outside the state. This state dominates U.S. production of softwood lumber and plywood. Now, it's also a leader in engineered wood, and home to the first mill in the United States to manufacture structurally certified cross-laminated timber (CLT). Oregon forest landowners practice sustainable forestry and comply with the Oregon Forest Practices Act.

Lumber	5.5 billion board feet 16% of total U.S. production (No. 1 in U.S.)
Plywood	2.5 billion square feet 28% of total U.S. production (No. 1 in U.S.)



NO CHANGE IN NUMBER OF FORESTED ACRES IN OREGON SINCE 1953: STILL 30 MILLION ACRES



Oregon Forest Resources Institute

OregonForests.org

© 2019, Oregon Forest Resources Institute.

40 MILLION TREES PLANTED IN 2017

FORESTLAND OWNERSHIP (acres)

Federal	17.8 million
Large private	6.6 million
Small private	3.6 million
State and other public	1.1 million
Tribal	484,000
TOTAL	29.7 million

Nearly half of Oregon's 63 million acres are forestland.

FOREST SECTOR JOBS (2017)

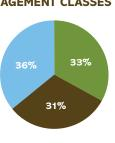
Forest management	6,952
Forestry support	13,239
Primary forest products	19,888
Secondary forest products	12,197
Distribution, transportation	8,775
TOTAL	61,051
Annual payroll	\$3.3 billion

PRIMARY WOOD PROCESSING

Sawmills	90
Plywood/veneer plants	26
Pulp and board plants	19
Engineered wood plants	18
Other	35
TOTAL FACILITIES	188

A BALANCED APPROACH - FORESTLAND MANAGEMENT CLASSES

Oregon's forests are managed for three primary purposes: timber production, multi-resource, including recreation, water and wildlife, and reserves with limited timber harvest that are set aside as parks or wilderness areas, or to protect endangered species habitat.



TIMBER PRODUCTION
MULTI-RESOURCE

RESERVE

Most current data available. Excerpted from 2019-20 Oregon Forest Facts. Special appreciation to Oregon Department of Forestry for ownership and harvest data and map, and to the Oregon Employment Department for job data.