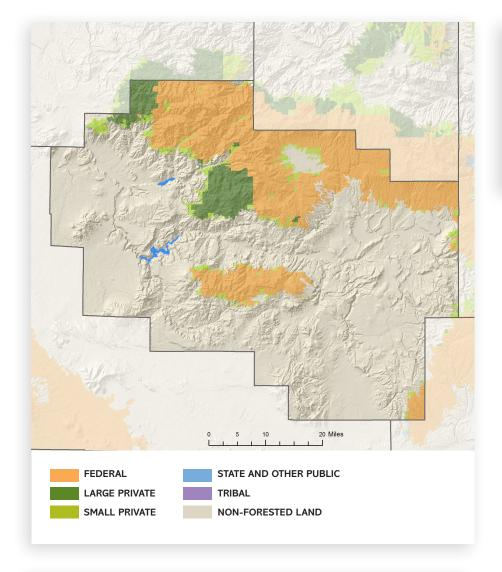
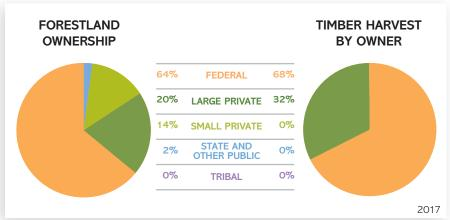
CROOK COUNTY







OregonForests.org © 2019, Oregon Forest Resources Institute.

Timber harvest and forest sector jobs data is from 2017. Wood processing data is from 2013. Jobs data is from the Oregon Employment Department. Ownership, harvest data and map provided by the Oregon Department of Forestry.

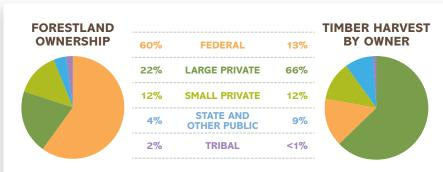


	1,907
Total forestland (53%)	1,009
FORESTLAND OWNER (thousands of acres)	RSHIP
Federal	646
Large private	204
Small private	138
State and other public	21.2
Tribal	(
TOTAL	1,009
(thousands of board feet) Federal	7,067
Large private	3,377
Small private	16
State and other public	(
Tribal	(
TOTAL	10,460
FOREST SECTOR JOBS	S
Forest sector jobs	665
% of county employment	8.7
Average annual wage	\$49,130
% of average county wage	104

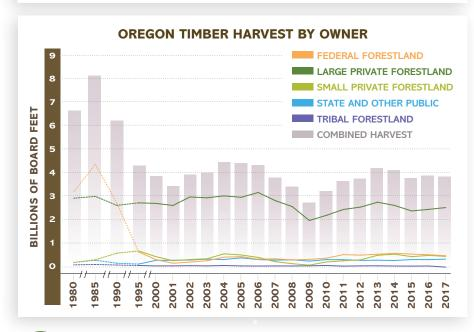
FORESTRY & WOOD PRODUCTS IN OREGON

Oregon's wood products industry is a traded sector, with close to 75 percent of all products made here sold outside the state. This state dominates U.S. production of softwood lumber and plywood. Now, it's also a leader in engineered wood, and home to the first mill in the United States to manufacture structurally certified cross-laminated timber (CLT). Oregon forest landowners practice sustainable forestry and comply with the Oregon Forest Practices Act.

Lumber	5.5 billion board feet 16% of total U.S. production (No. 1 in U.S.)
Plywood	2.5 billion square feet 28% of total U.S. production (No. 1 in U.S.)



NO CHANGE IN NUMBER OF FORESTED ACRES IN OREGON SINCE 1953: STILL 30 MILLION ACRES



Oregon Forest Resources Institute

OregonForests.org

© 2019, Oregon Forest Resources Institute.

40 MILLION TREES PLANTED IN 2017

FORESTLAND OWNERSHIP (acres)

Federal	17.8 million
Large private	6.6 million
Small private	3.6 million
State and other public	1.1 million
Tribal	484,000
TOTAL	29.7 million

Nearly half of Oregon's 63 million acres are forestland.

FOREST SECTOR JOBS (2017)

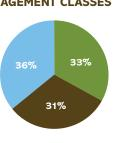
Forest management	6,952
Forestry support	13,239
Primary forest products	19,888
Secondary forest products	12,197
Distribution, transportation	8,775
TOTAL	61,051
Annual payroll	\$3.3 billion

PRIMARY WOOD PROCESSING

Sawmills	90
Plywood/veneer plants	26
Pulp and board plants	19
Engineered wood plants	18
Other	35
TOTAL FACILITIES	188

A BALANCED APPROACH - FORESTLAND MANAGEMENT CLASSES

Oregon's forests are managed for three primary purposes: timber production, multi-resource, including recreation, water and wildlife, and reserves with limited timber harvest that are set aside as parks or wilderness areas, or to protect endangered species habitat.



TIMBER PRODUCTION
MULTI-RESOURCE

RESERVE

Most current data available. Excerpted from 2019-20 Oregon Forest Facts. Special appreciation to Oregon Department of Forestry for ownership and harvest data and map, and to the Oregon Employment Department for job data.