Sierra Nevada red fox in Oregon

some biology and a status update



Cate Quinn

Mammalian Ecology and Conservation Unit

Center for Veterinary Genetics, UC Davis

19 October 2017

"One of North America's rarest mammals"

- Washington Post Headline, Jan 2015

- Biology: low density, remote subalpine habitat
- **Population trend**: 20th century decline
- Information: few studies, no baseline







- Act I: What is a montane red fox?
- Act II: Population status today in Oregon



Ongoing or upcoming research

Act I: What is a montane red fox?

Washington Cascade V. v. cascadensis

1900s

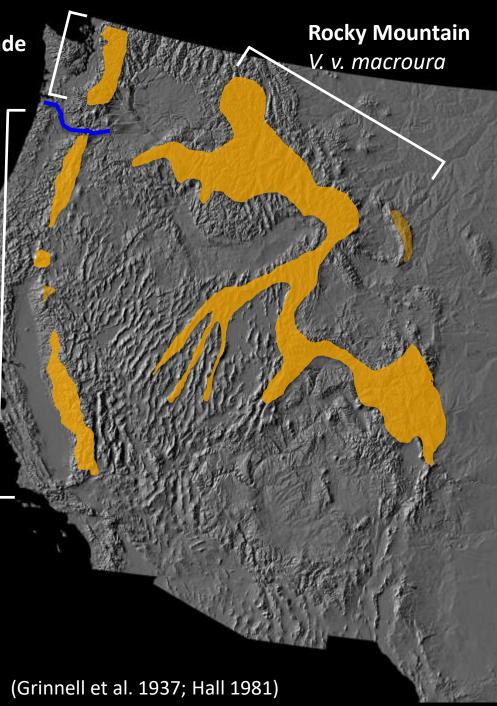








Sierra Nevada V. v. necator



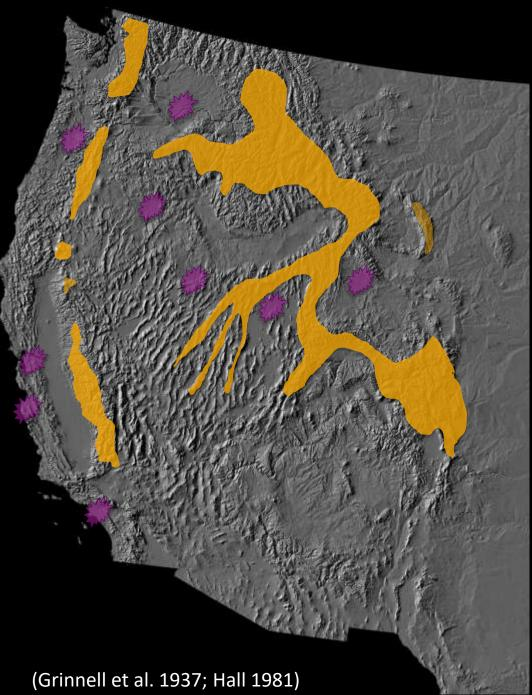
1900s

Fur farm derived populations

THE BLACK FOX MAGAZINE

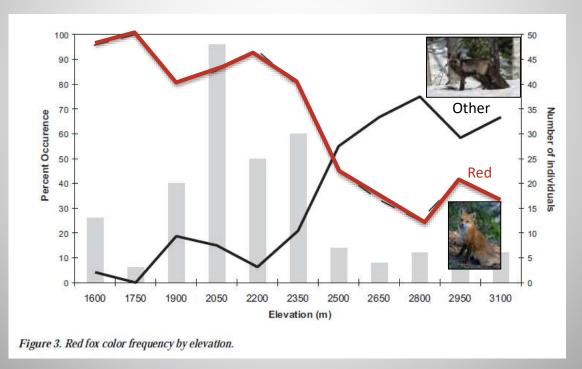
The Hercules Strain of Alaskan Silver Black and Ranch Bred Blue Fox Is Backed by Eight Years of Careful and Selective Breeding





Montane vs. Lowland Local Adaptations?

Coat Color

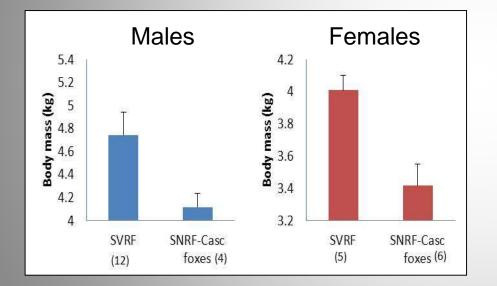


Fuhrmann 2002 Yellowstone Science. 10:8-15.

Montane vs. Lowland Local Adaptations?

Smaller body size

Foot morphology?





Sacramento Valley red fox Jan 2011

M. Statham

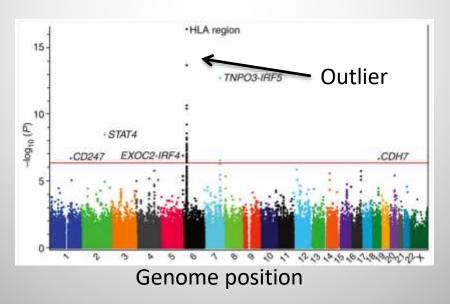
Sierra Nevada red fox Jan 2011

(see Fuhrman 1998)

Montane vs. Lowland Local Adaptations?

Incorporating a genomic approach?

- Look for regions of the genome that differ between groups
- Identify candidate genes
- Test





Sophie Quisquater, UC Davis Phd student, in early stages

Montane vs. Lowland What limits population growth?

Lowland (East, Midwest, California)

- 40-70% annual mortality
- Litters of 5-6 pups, high juvenile survival
- Populations stable or growing

Montane vs. Lowland What limits population growth?

Montane

- High adult survival
 - 2-4 yrs min lifespan in Son Pass
 - 8 yr female in Lassen



- Low reproductive output
 - 4 females collared in Lassen, no reproduction observed (3-5 yrs)
 - No offspring detected in Sonora Pass among natives (2 yrs)

What does this mean?

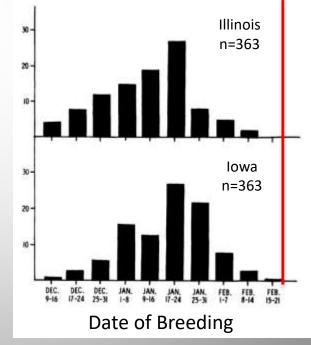
- 1. Reproduction = key demographic parameter
- 2. Why? Resource limited? Inbreeding depression?

Montane vs. Lowland Timing of Reproduction

- Delayed at higher latitudes... also at higher elevations?
- Important to know for management



March 3rd, WA Cascades photo from J. Akins



Storm et al. 1976

Montane vs. Lowland Space Use

Very large home ranges Sonora Pass ARCHINE **HW** 4 Million & Sta Radio Telemetry, Lassen $= 23 \text{ km}^2$ (non-breeding) HW Perrine 2005 Genetic scat recaptures = 20 km² 108 Northwest British Columbia = 16 km²

Lapland = $30-50 \text{ km}^2$

Quinn and Sacks 2014

10 Kilometers

Yosemite NP

Montane vs. Lowland Space Use

Very large home ranges

- Low density
- Difficult to survey
- Have to take care translating presence to abundance

Deschutes Telemetry Study

ODFW (J. Vaughn) Wildlife Ecology Institute (T. Hiller)

- GPS collars
- Captured 2 individuals this spring
- Reproduction and denning
- Home range size
- Fine-scaled habitat use



The Holes is well to be seen all and frances of the Welder Excerney Endeds. Note an Report which terms Terms Results not fact the acquired May 2 may March Remains (Hile to studying the may acquire the Action Act.



Deschutes County, May 2017

What is a montane red fox?

Much smaller

- other adaptive traits?
- Low reproductive output
 - limiting population growth?
- Large home ranges
 - low density

Resource-limited, highly seasonal environment ...lessons from other populations don't necessarily apply



Photo by Carrie Merson (7/2014) Rocky Mtn red fox (Crested Butte, Colo), 12,500 ft elev



Photo by William Neale (3/2013) Rocky Mtn red fox (Quandary Peak, Colo), 13,100 ft elev



Photo by Patrick Cross, Rocky Mtn red fox (MT), Beartooths 8900-9500 ft elev



Photo by Jocelyn Akins (May 2010) (WA) Cascade red fox (Mt. Rainier NP, WA)



Photo by Keith Aubry (6/23/2011) (WA) Cascade red fox (Mt. Rainier NP)




Photo by Logan Volkmann, (WA) Cascade red fox (Paradise, Mt. Rainier NP)



Photo by Bill Freund (2008) Sierra Nevada red fox (Santiam Pass, OR Cascades, 4800 ft elev)



Photo by anonymous (July 2012) Sierra Nevada red fox (Sparks Lake, OR Cascades, 5,450 ft elev)



Photo courtesy of Laurie Turner (8/14/2013) Sierra Nevada red fox (Mt. Bachelor, OR Cascades, 5500 ft elev)



Photo by D. Baxter 2007 Sierra Nevada red fox (Latopie Lake, Sonora Pass, ~10,400 ft elev)

2014-06-27 6:42:06 AM M 2/3



Photo by C. Quinn June 2014, Sierra Nevada red fox (McKay Drainage, SN ~10,000 ft elev)

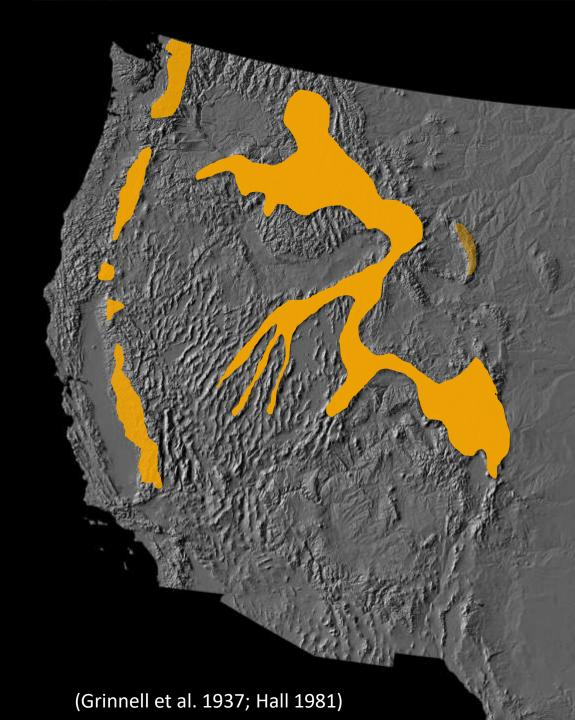
2015-05-14 1:23:49 PM M 3/3

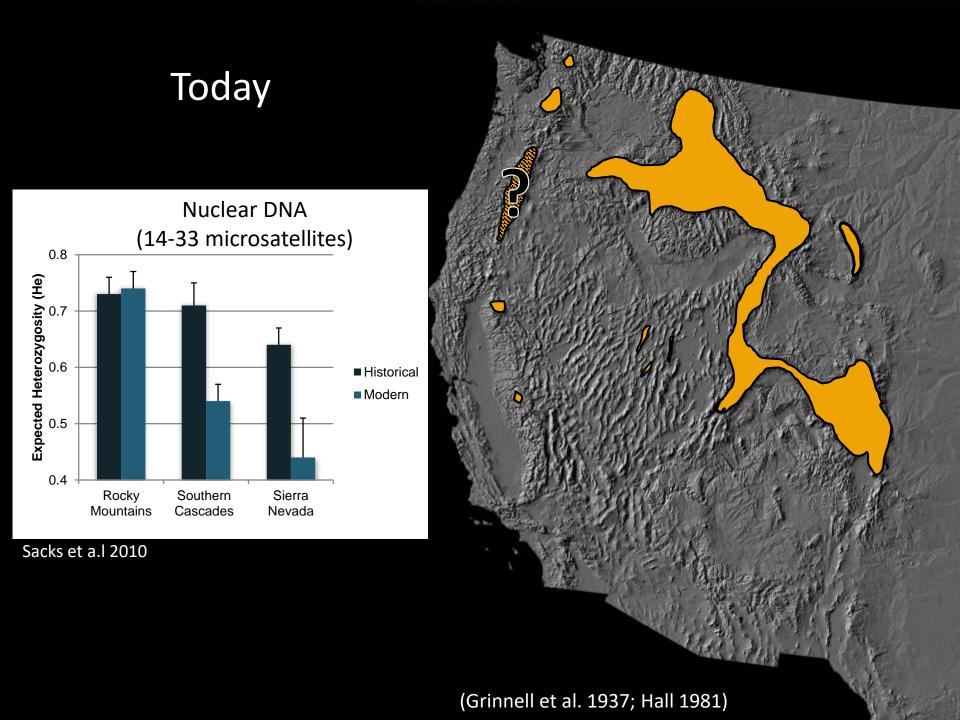


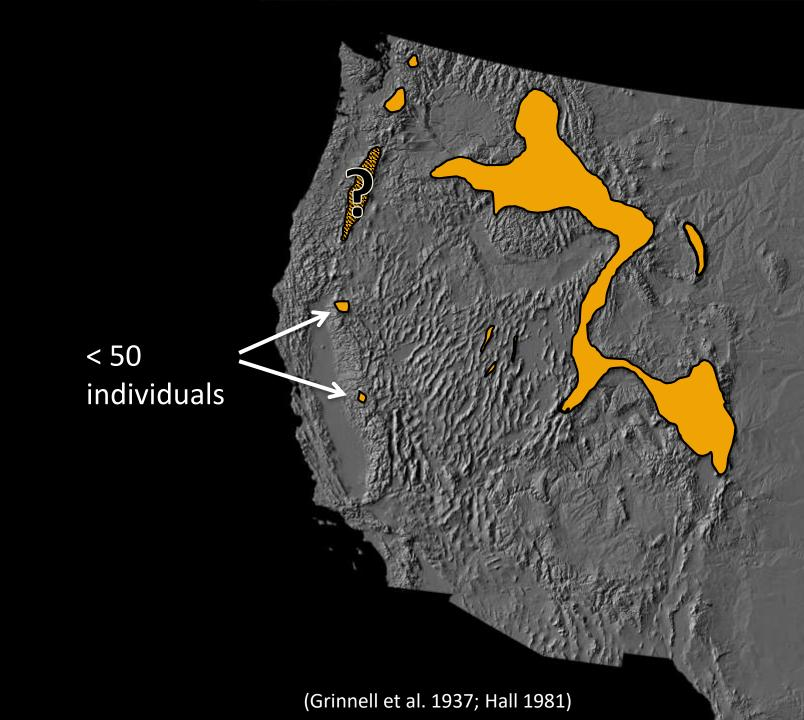
Photo by J. Power (Reconyx) May 2014, Sierra Nevada red fox (Arnot Peak, ~10,000 ft elev)

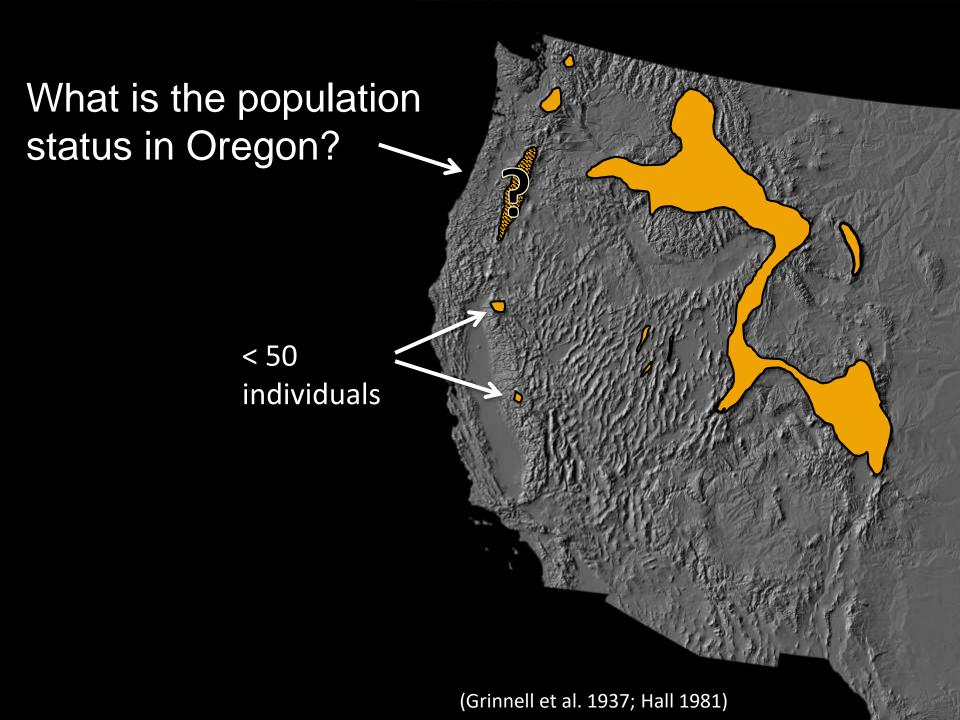
Part II: 20th Century Decline & the Oregon Cascades Today

Early 1900s









What is the population status in Oregon?

? Historical baseline

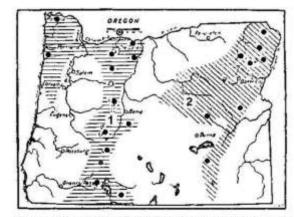
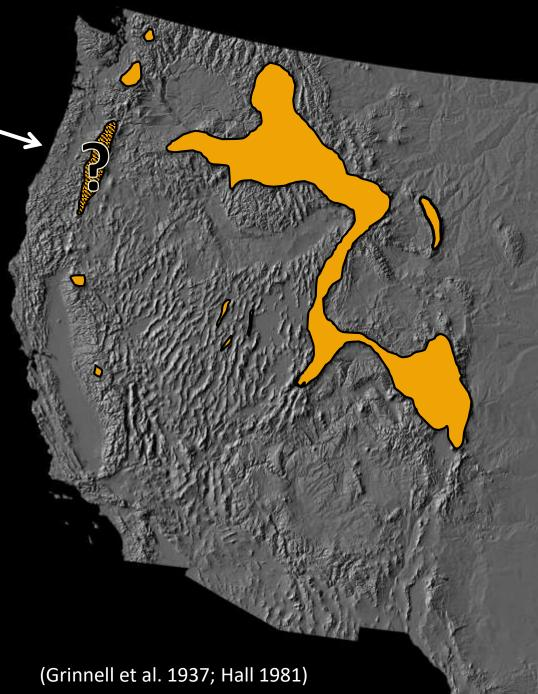


FIGURE 64.—Range of the two forms of red foxes in Oregon: 1. Vulpes fulvus cascadensis; 2. V. f. macrourus. Type localities circled.

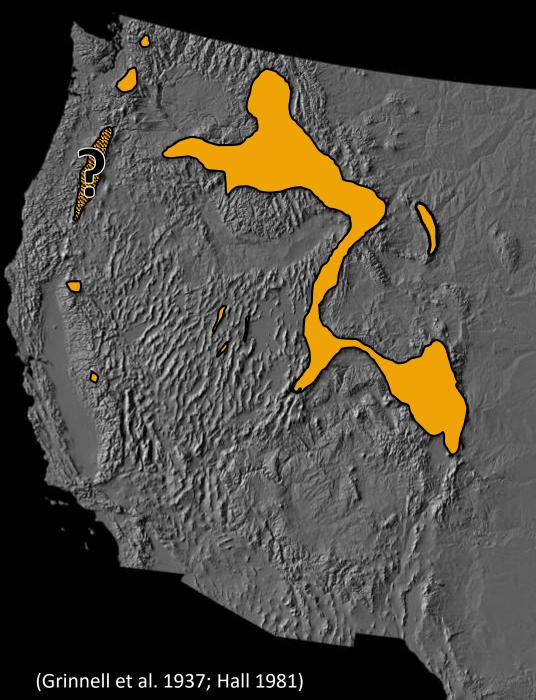
Bailey 1936



What is the population status in Oregon?

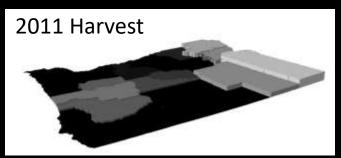
? Historical baseline

"Usually... absent from the densely timbered or brushy areas west of the Cascades, as well as from the arid sagebrush valleys east of the range... Open grassy parks and meadows afford their favorite hunting grounds" --Bailey 1936




What is the population status in Oregon?

- ? Historical baseline
- ? Trapping records



ODFW Furbearer Report 2011



What is the population status in Oregon?

- ? Historical baseline
- ? Trapping records
- ? Opportunistic sightings

(Grinnell et al. 1937; Hall 1981)

Widespread, collaborative effort to collect genetic samples & photos 2010 - 2016





Questions

- 1. Where do we find SNRF?
 - Broad-scale distribution
 - Fine-scale habitat associations
- 2. Connectivity of detections?
- 3. Effective population size and genetic diversity?
- 4. Genetic integrity and relationship to other fox populations?



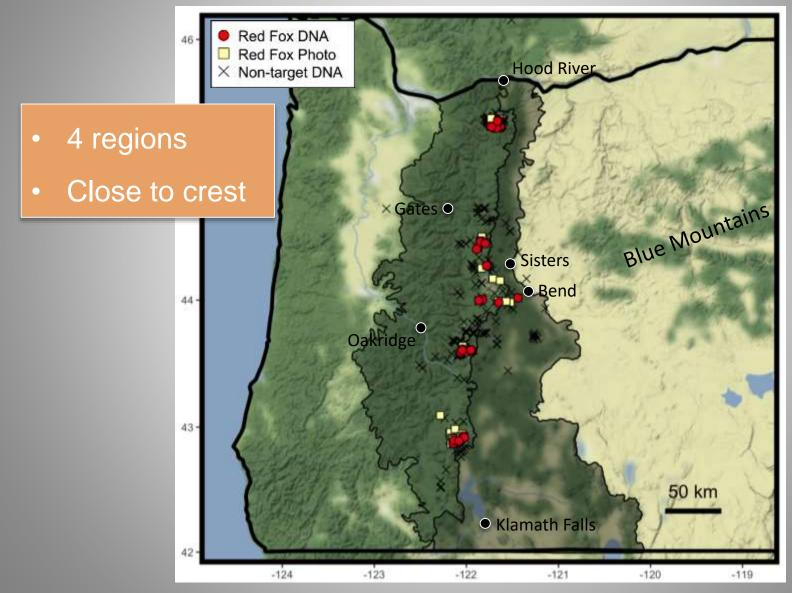
Questions

- 1. Where do we find SNRF?
 - Broad-scale distribution
 - Fine-scale habitat associations
- 2. Connectivity of detections?
- 3. Effective population size and genetic diversity?
- 4. Genetic integrity and relationship to other fox populations?

1. Where?

2010–2016

- 78 genetic
- 37 camera



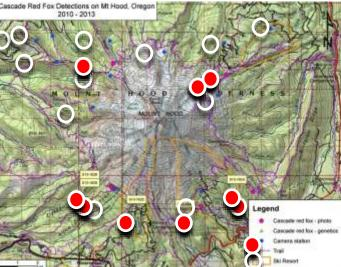
1. Where?

Crater Lake

46



Hood

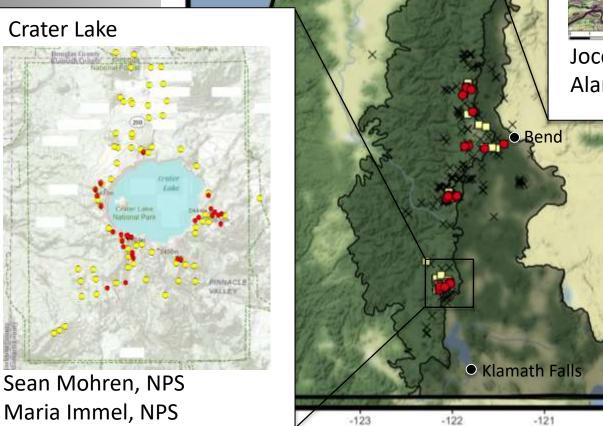


Jocelyn Akins, Cascade Carnivore Alan Dyck, Cascadia Wild

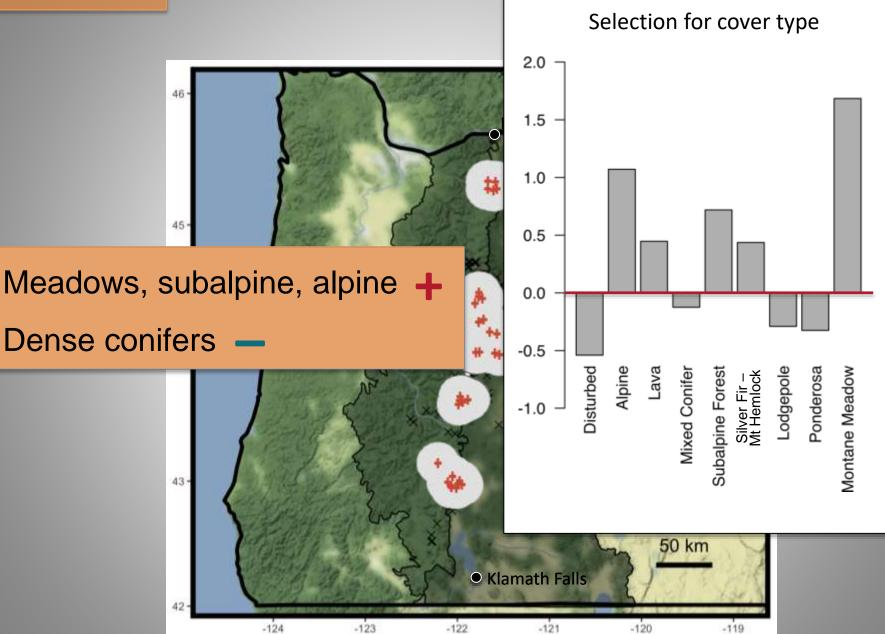
50 km

-119

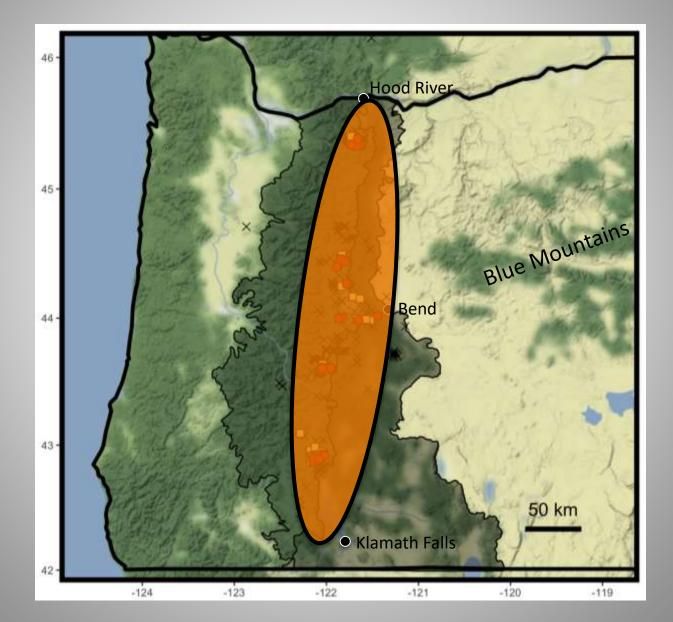
-120



1. Where?

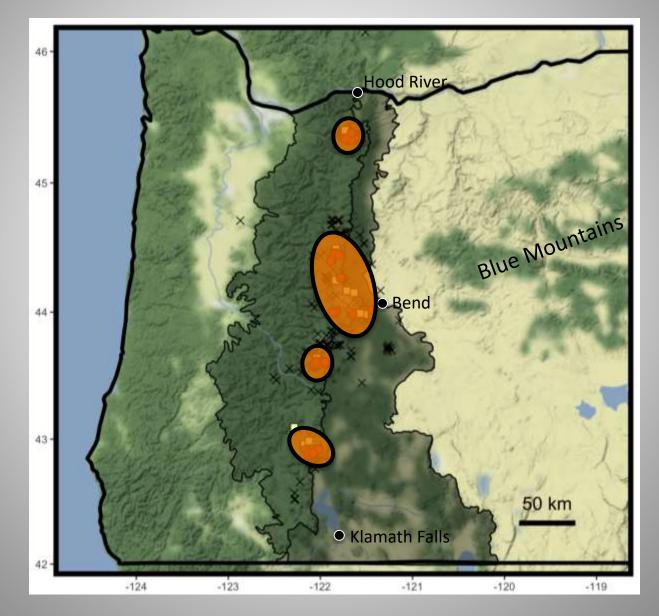


One large population...



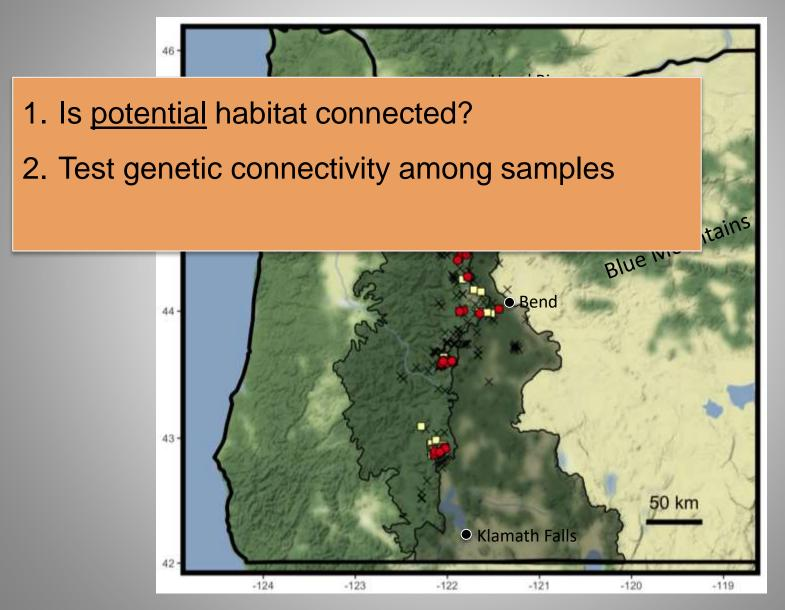
One large population...

or several small...



One large population...

or several small...



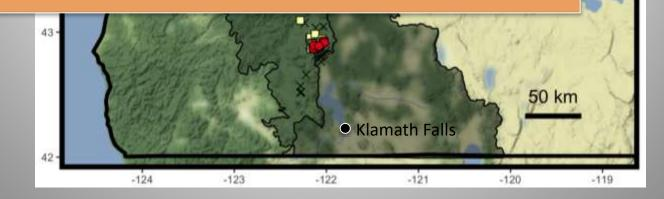
46.

One large population...

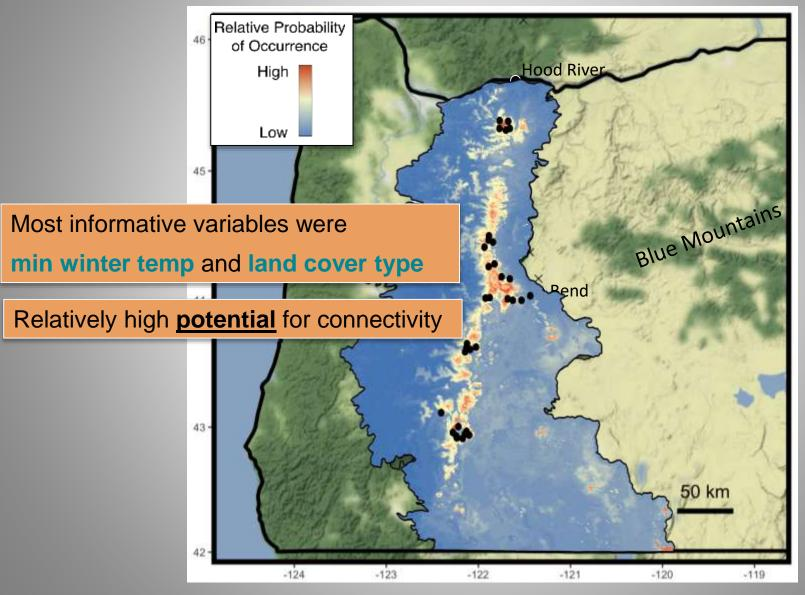
or several small...

1. Is potential habitat connected?

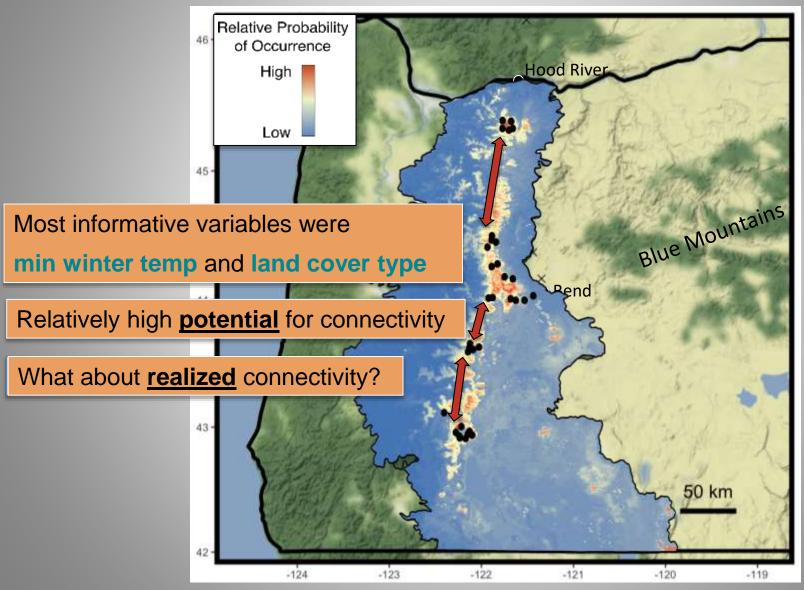
- Presence-only Species Distribution model (Maxent)
- Use 9 variables (climate, topography, vegetation) to characterize the environmental space where red foxes were detected
- Predict regions of similar environmental space.



Maxent Species Distribution Model



Maxent Species Distribution Model



Where?

- 4 detection regions
- Close to the crest min winter temp and cover class most important predictors
- Meadows, subalpine, alpine +
- Dense coniferous forest —

How connected?

Largely continuous <u>potential</u> habitat



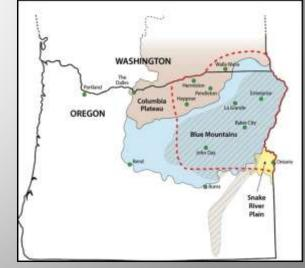
Work in Progress

- Add more genetic samples within Cascades
 - Processing 2017 summer samples right now
 - Target new areas predicted by model but not well sampled
- Add genetic samples from outside the Cascades
 - Introgression from nonnative red fox?
 - Gene flow with Blue Mountains?



Genetic characteristics of foxes in Northeastern Oregon

- PI Greg Green
- Are red foxes in Blue Mountains nonnative fur farm or native Rocky Mt. subspecies?
 - Mitochondria predominantly native
 - Nuclear analyses in progress
- Connectivity between Cascades and Blue Mts?



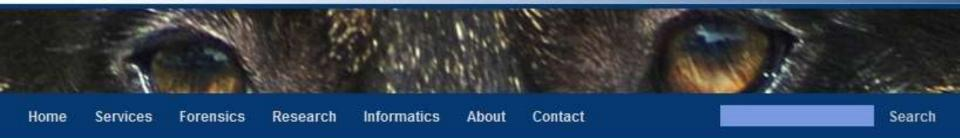
Green et al. 2017. Northwestern Naturalist

Conclusions

- 5-10 years ago almost no information on fox in Oregon.
 - Biology
 - Distribution and population status
- Today a fox renaissance!
 - telemetry, cameras, genetics, diet



VETERINARY GENETICS LABORATORY



Acknowledgements

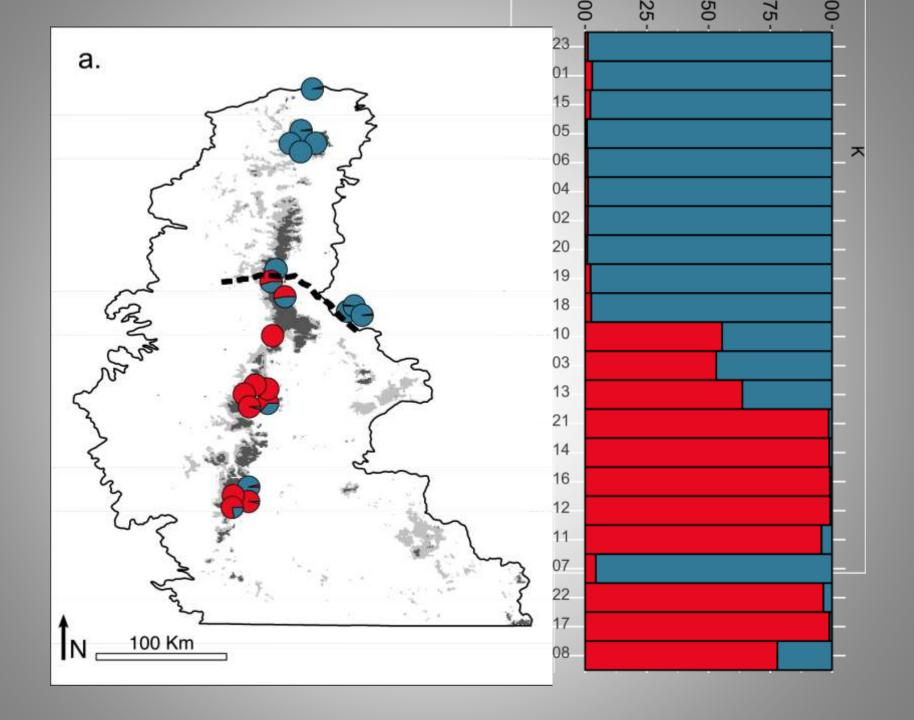
Contributors: J. Akins (**Cascade Carnivore Project**), J. Doerr , C. Ferland, & R. Seitz (**Willamette National Forest**), L. Turner & M. Gregg (**Deschutes National Forest**), S. Colyer, J. VonKienast, & D. Clayton (**Rogue River-Siskiyou National Forest**), A. Dyck (**Mt. Hood National Forest**), J. Chapman (**Region 6 US Forest Service**), K. Moriarty (**Pacific Northwest Research Station, USFS**), J. Nelson (**High Desert Museum**), S. Mohren & M. Immel (**Crater Lake National Park**), C. Heath, L. Erickson (**Oregon Department of Fish and Wildlife**), D. Gumtow-Farrior, C. Gumtow-Farrior (Oregon State University-Cascades), G. Green, P. Alden, T. Hiller, and J. MacFadden.

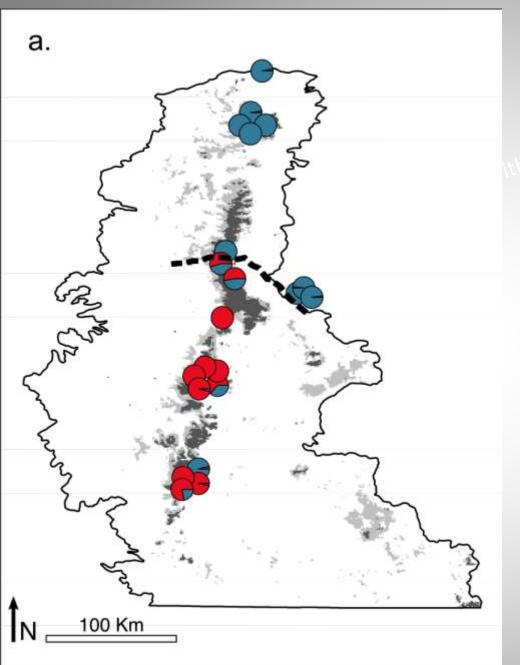
Funding:

Oregon Department of Fish and Wildlife (Agreement 379-15) through a Pittman Robertson grant USDA Forest Service, National Park Service, Cascade Carnivore Project, Cascadia Wild, Mammalian Ecology and Conservation Unit

Questions?

cbquinn@ucdavis.edu





Measures of genetic diversity

